## WCH 19

Vademecum

Mario Silvagni

July 2019



# 2019 FAI F3A WORLD CHAMPIONSHIP FOR AEROBATIC MODEL AIRCRAFT

CALCINATELLO (BS) ITALY - AUGUST 03/10 2019











This document it is intended to prepare everyone for the processes and procedures of the WORLD CHAMPIONSHIP, and it is therefore extremely important that everyone reads this document with insight, and more importantly, **UNDERSTANDS** the document!

## Preliminary Competition Schedule

	Thursday	Friday	Saturday	Sunday	Monday	Tuesday	Wednesday	Thursday	Friday	Saturday	Sunday
	1-Aug	2-Aug	3-Aug	4-Aug	5-Aug	6-Aug	7-Aug	8-Aug	9-Aug	10-Aug	11-Aug
7:30				*	*	*	*		*		
8:00											
8:30										*	
9:00		Registration	Registration								
9:30		+	+	Preliminary	Preliminary	Preliminary	Preliminary		Semi-Final		
10:00		Model	Model	Day#1	Day#2	Day#3	Day#4	Reserve Day	Round#1	Final Rounds	
10:30	Registration	Processing	Processing	P19	P19	P19	P19	Reserve Day	F19	F19	
11:00	ŭ	+	+	(Field A/B)	(Field A/B)	(Field A/B)	(Field A/B)		(Field A)	UnKnown-1	Flight Show
11:30		(Field A/B)	Official Practice (Field A/B)							(Field A)	Flight Show
12:00		(Fleid A/b)	(Fleid AVB)								
12:30											
13:00	Lunch in	Lunch in Casa	Lunch in Casa	Lunch in Casa	Lunch in Casa	Lunch in Casa	Lunch in Casa	Lunch in Casa	Lunch	Lunch in Casa	Lunch in Casa
13:30	Casa Bianca	Bianca	Bianca	Bianca	Bianca	Bianca	Bianca	Bianca	Lunch -	Bianca	Bianca
14:00	0. #	D	Model	*	*	*	*		*	*	
14:30	Staff Meeting	Registration +	Processing								
15:00	ivieetirig	Model	+ Official Practice					Judges		Final Rounds	
15:30		Processing	(Field A/B)					Training		F19	
16:00		+	, , ,	Preliminary	Preliminary	Preliminary	Preliminary	(Casa	Semi-Final	UnKnown-2	Flight Show
16:30	Registration	Official Practice		Day#1	Day#2	Day#3	Day#4	Bianca)	Round#2	(Field A)	
17:00	+	(Field A/B)	Opening	P19	P19	P19	P19		F19		
17:30	(Early Model	Judges	Ceremony	(Field A/B)	(Field A/B)	(Field A/B)	(Field A/B)		(Field A)		
18:00	Processing)	Briefing Briefing								Prize Giving and	
18:30		(Casa Casa Casa Casa Casa Casa Casa Casa								Closing	
19:00		Bianca)	Welcome							Ceremony	
19:30		Tuning Flights	Bufffet								<b> </b>
20:00			(Casa Bianca)								
20:30								Spaghettata			<b> </b>
21:00								Italiana			
21:30			21:15			Pilots and	Team	Miss Italia Miss CdMF3A	Team	Developed	<b> </b>
22:00			Team Managers			Subcommittee	Managers	2019	Managers	Banquet	
22:30			Briefing			Members Meeting	Meeting	(Casa Bianca)	Meeting		
			(Hotel Torre)			(Casa Bianca)	(Casa Bianca)	,	(Casa Bianca)		<b> </b>
23:00						( = 2.2.2. = 12 500)					

<sup>\*</sup> Warm Up Flight for each Judges Panel will take place 15 minutes before the start of flight session

#### Who we are....

#### Chairman

Adolfo Peracchi

#### **Contest Director**

Mario Silvagni

	Field A	Field B		
F.L. Director	Manrico Mincuzzi	Franco Antognazza		
Alternate / Timekeeper	Enrico Ornaghi	Andrea Coppola		
Marshall	Marco Neri	Andrea Vaccari		

#### **Processing & Measurements**

Angelo Silvagni Enrico Lauricella Andrea Vaccari Andrea Coppola

#### **WarmUp Pilots**

Marco Neri

Jean Luis Tinturier FRA Alberto Cantù GER

#### **Scoring System**

Roland Poidevin (field B)

Marie-Hélène Poidevin (field A) Enrico Lauricella (field B) Michele Carlucci (field A)

#### **Judges Managment**

Valeria Radrizzani Isabella Cornaggia

#### Secretariat

#### Paola Battaini

Isabella Cornaggia Rosanna Filippi

#### Interpreter

**Elaine Moore** 

#### Logistics

#### Claudio Dorigoni

Marco Casagrande Luciano Zanchi Franco Chistè Lorenzo Maurina Eris Versini Remo Dalprà

#### **Access Management**

Annalisa Teramo Julian Carlucci

#### Merchandising

Linda Chistè Laura Chistè (Annalisa Teramo)

## Meetings

Additional meeting can be scheduled, upon request of FAI Jury or CD, according to specific needs.

Meeting Name	Location	Date	Time	MUST Attend	MAY Attend
Staff Meeting	Casa Bianca	1 <sup>st</sup> Aug	14:00	Staff	
Preliminary Draw (t.b.c.)	Casa Bianca	2 <sup>nd</sup> Aug	Early Aft	CD, FAI Jury	Any
Judges Briefing & Tuning Flights	Casa Bianca	2 <sup>nd</sup> Aug	17:30	Judges	CD, FAI Jury
Opening Ceremony & Welcome Buffet	Casa Bianca	3 <sup>rd</sup> Aug	16:30 19:00	All	
TMs Meeting	Hotel Torre	3 <sup>rd</sup> Aug	21:15	CD, TMs, FAI Jury, Judges	Interpreter (one each TM)
Pilots and Subcommittee Members Meeting	Casa Bianca	6 <sup>th</sup> Aug	21:00	Pilots, F3A subcommittee	
TMs Meeting (Semifinal Draw)	Casa Bianca (restaurant)	7 <sup>th</sup> Aug	21:00	CD, TMs, FAI Jury, Judges	Semifinalists
Judges Training	Casa Bianca	8 <sup>th</sup> Aug	15:00	Judges	CD, FAI Jury
Spaghettata Italiana & Miss Italia /Miss CdM	Casa Bianca	8 <sup>th</sup> Aug	17:30	All	
TMs Meeting (Final Draw & Unknown)	Casa Bianca (restaurant)	9 <sup>th</sup> Aug	21:00	CD, TMs, FAI Jury, Judges	Finalists
Award and Closing Ceremony	Casa Bianca (Field A)	10 <sup>th</sup> Aug	16:30	All	

## PLEASE keep in mind...

We have **111** competitors from **39** nations

We are really proud of this and we will try to give You the best Championship we can

#### BUT please help us to....



save "time"...

None of us should waste time



have a "green" competition...

Power generators are forbidden in Competitors Area (both fields)
The use of cars (with engine running) is strongly discouraged



maintain "safety"

Flying near the competition site is forbidden Flying outside any training field is not recommended

## Numbers on Your Sporting Licence



#### **National FAI Licence Number**



F13075

#### **National Identification Mark**

3 letters per country

http://www.fai.org/ciamdocuments



ITA

#### **FAI Unique ID number**



20054

#### Numbers on Your Model

**CIAM General Rules - C.11.1.a.i)** The national identification mark followed by the National FAI licence number or the FAI Unique ID number. The letters and numbers must be **at least 25 mm high and appear at least once on each model** 



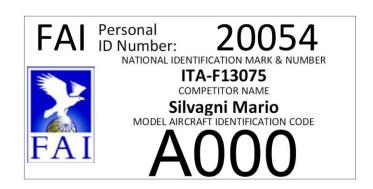
ITA F13075 or ITA 20054

CIAM General Rules - C.11.1.a.ii) model identification code (letters and/or numbers). This code has to be different for each nominated model aircraft of the competitor. The model identification code is to appear on each main part of the model (wing(s), tail, front and rear fuselage if detachable) so that the individual parts of a competitor's different models may be separately identified. The letters and/or numbers must be at least 10 mm high and clearly visible

A (and B) or A001 (and B001)

**CIAM General Rules - C.12.a.i)** A sticker, also provided by the FAI or marking to the pattern of this sticker, shall appear on each model aircraft (beside the Model Aircraft Specification Certificate)





## FAI Model Specification Certificate

Competitors Fill in all the highlighted (red) fields

Processing Team: Fills the highlighted yellow fields

#### Notes:

- Specify (wingspan, overall length, propulsion battery, take-off weight, sound level) only if available
- Specify the full weight (GP: without fuel / EP: with batteries)

Show or Buy the FAI Specs Certificate at registration

**File** the FAI Specs Certificate at processing

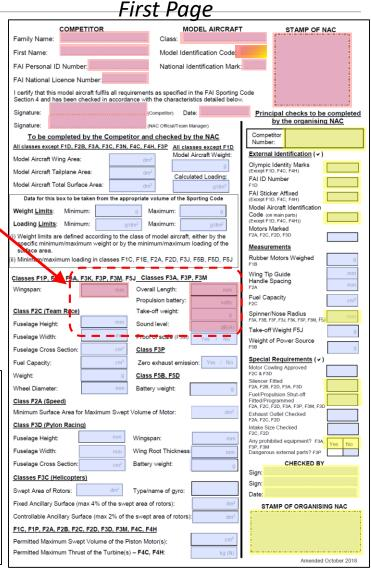
Second Page

Name:
Country:
National Identification Mark

National Identification Mark

National Identification Mark

Property of the second page of the second page



#### Numbers: what if....

MISSING: National Identification Mark followed by the National FAI Licence Number or the FAI Unique ID number. (25 mm high and appear at least once on each model)



Model CAN'T be processed, please add what requested by your own care

MISSING: Model Identification Code (on each main detachable part of the model 10 mm high and clearly visible) or FAI Sticker



Added at processing with FAI and WCH19 stickers (no charge)



MISSING: FAI Model Aircraft Specification Certificate and/or FAI stickers



Added and Filled at processing with FAI and

WCH19 stickers (8€ each model: CIAM General Rules - C.12.b)





#### Admin Number and Vest Number

As soon You'll register You'll receive an Administration Number (sorted alphabetically by nation and name)

Administration Number is used for:

Any Administration purpose Processing



After first flight order is drawn Competitor will receive their Vest Number

Vest Number is used for:

Access to flight area
Any issue on the flight line
Judging/Scoring









### Registration

Step BEFORE: Arrival Step AFTER: Processing

Please proceed to Registration since Thursday the 1<sup>st</sup> at the FIAM desk, where TMs:

- must show Filled and Signed (or buy and fill) FAI Model Spec Certificate for each models
- must file Competitors', Filled and Signed, Technical Compliance Form
- must file Competitors' and TMs', Filled and Signed, FAI Anti-Doping
   Rules & Procedures
- complete any administration issue

**GET** the, *prefilled*, **Processing Sheet** (one each competitor)

## Processing

Step BEFORE: Registration Step AFTER: Official Practice

Please proceed to Processing, since Thursday the 1<sup>st</sup> (afternon), **according** to the schedule (see website/mail) where:

- file Model FAI Model Spec Certificates and Processing Sheets
- proceed to Check/Measurements and to Security/Sound Test
- allow/help staff to apply WCH19 processing stickers



help staff with processing

SAFETY Note: Never plug any Power during processing except

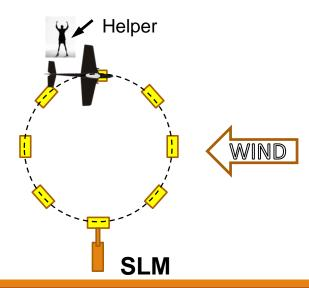
when instructed (i.e. all batteries disconnected)

## Security/Sound Test

Step BEFORE: Registration Step AFTER: Official Practice

Follow the instructions of the processing staff to:

- reach the SLM area, with the processing staff
- get the models ready (EP: propulsion battery disconnected)
- (EP only) perform a safety voltage measurements (NOTE: battery must be fully charged)
- **perform** Security Check by **switching OFF** transmitter (Note: the propulsion device must automatically shut-off or fully idle at the moment an R/C signal failure occurs)
- proceed to Sound level Measurement
- when all is completed follow the staff instruction to finalize processing



#### Official Practice

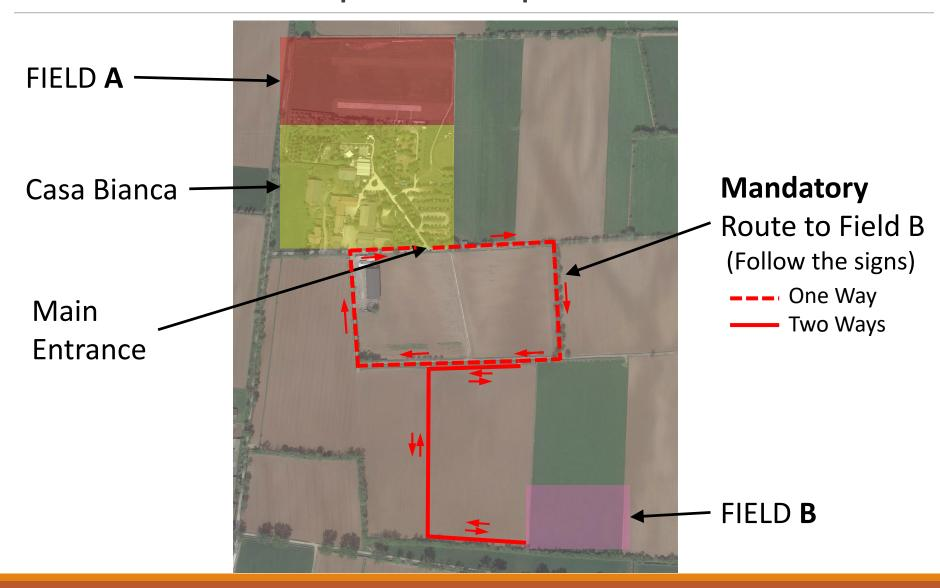
Step BEFORE: Processing Step AFTER: Competition

On Friday the 2<sup>nd</sup> and Saturday the 3<sup>rd</sup>, according to schedule on field A or B (see website/mail)

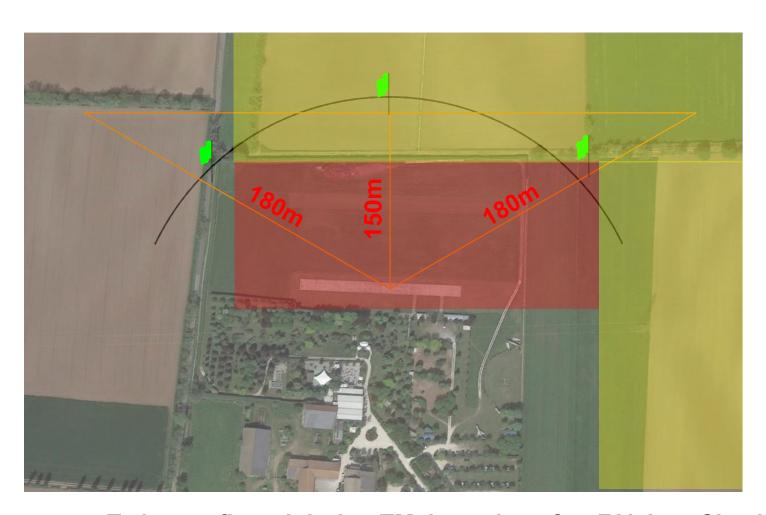
- 10 minutes for each competitor
  - i.e: 30 minutes for full (3 competitors) team
     40 minutes for full (3 competitors) team with 1 Junior
     Defenders will have OP with their teams, but their time can't be borrowed to other members
- DO NOT exceed allocated time!
- Enter field through IN Gate
- After your flights PLEASE leave the course quickly
- Leave the course through the OUT Gate

SAFETY Note: Never plug any Power except when in the flight area

## World Championship Venue



## Field A Layout 1/2 (Preliminary)



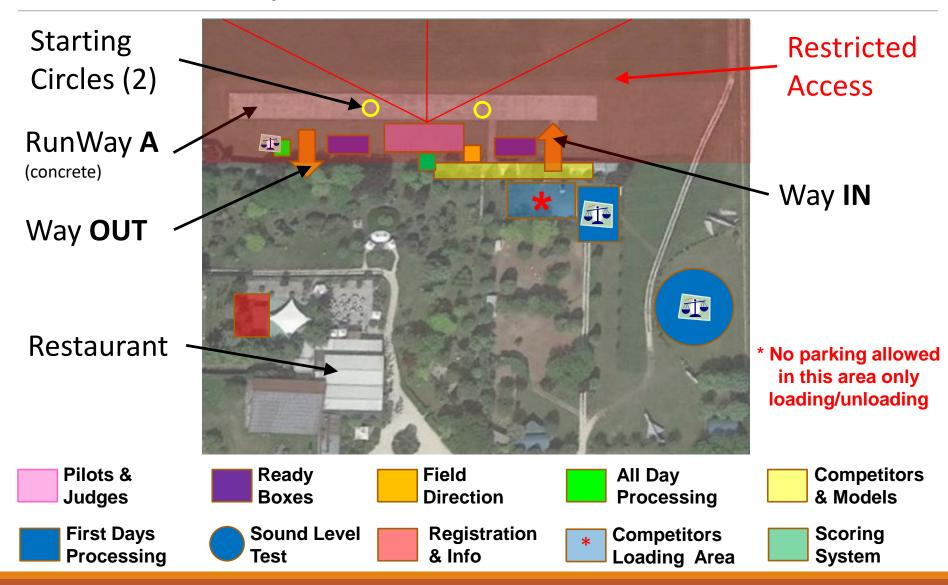
Field A

Corn Field

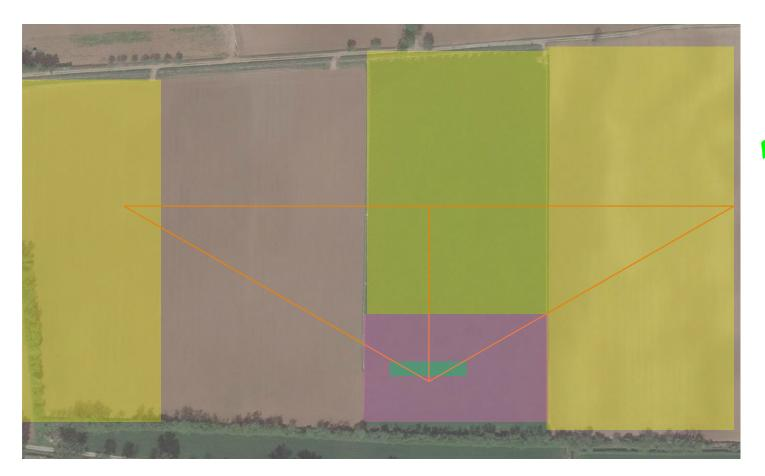
End Markers
Positions

To be confirmed during TMs' meeting after FAI Jury Check

## Field A Layout 2/2 (Preliminary)



## Field B Layout 1/2 (Preliminary)



Field B

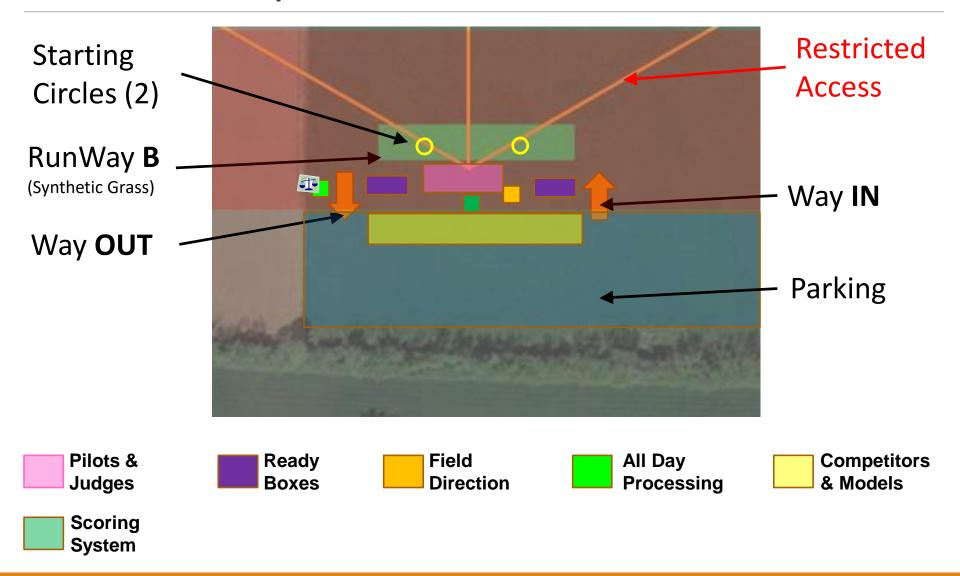
Corn Field

E

End Markers Positions

To be confirmed during TMs' meeting after FAI Jury Check

## Field B Layout 2/2 (Preliminary)

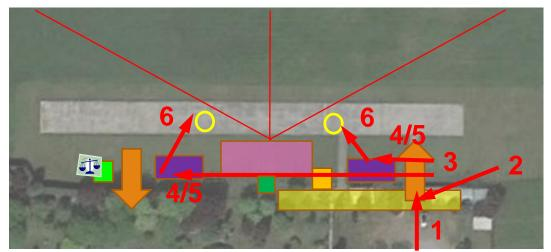


## How to get to flight line

- 1 From Competitor Area approach to the IN GATE

  Competitor and Helper must wear his vest number
  for EP: propulsion battery pack disconnected battery pack (even on reserve model)
- 2 Ask access to flight area to Field Marshall
- 3 Queue in the ready areas

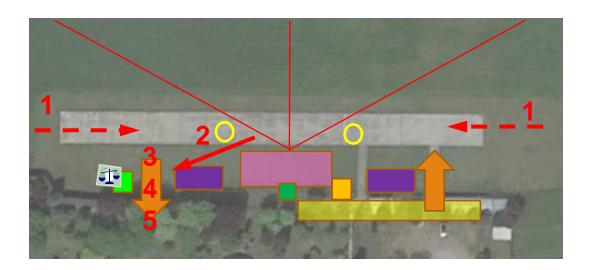
  Competitor should use the ready box close to the circles they want to used to take off
- 4 Ask for voltage measurement (if applicable)
- 5 Line Director will tell the start of your times (do not plug/start before clearance)
- 6 Leave the ready box and go to the starting circle on runway



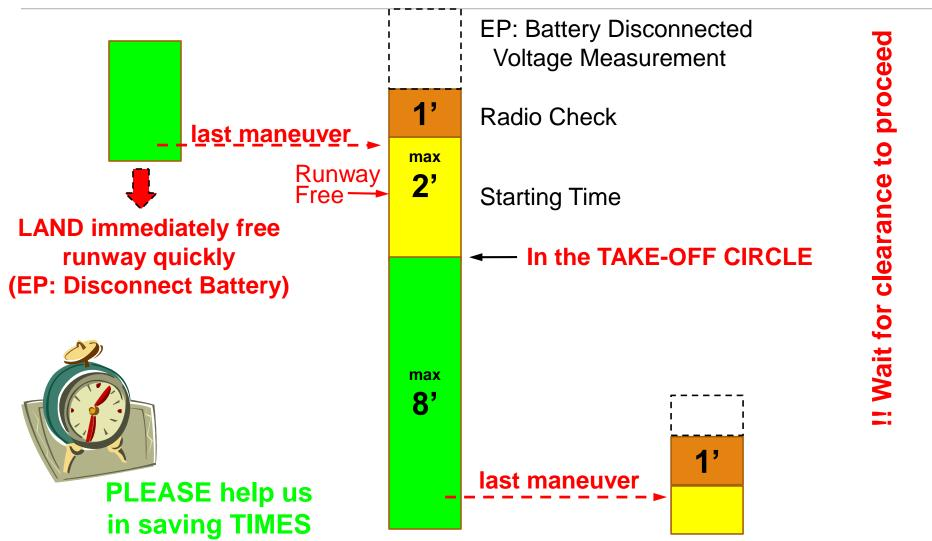
Competitors will be "called" only if not present (5 min before) for a "quiet" competition

## How to leave flight line

- 0 During flight please free ready box
- 1 After last manouvres LAND IMMEDIATLY and quickly
- 2 Free the runway quickly
- 3 Approach to the OUT GATE for EP: propulsion battery pack disconnected battery pack (even on reserve model)
- 4 Make the random drawn for re-processing (only main characteristics)
- 5 Get out from Gate, then please free the competitor area



## Timing



## Judges

Four panels of 5 Judges for Preliminary Two panels of 10 Judges for Semi-Finals One panel of 20 Jugdes for Finals



- Judges on the Flight Line half an hour before start judging (7:30 in the morning - 14:00 in the afternoon, Prelims and Semifinals)
- Daily Warm-Up flight 15 minutes before competition start (7:45 in the morning - 14:15 in the afternoon, Prelims and Semifinals)
- Judges training and tuning flights on Friday the 2<sup>nd</sup> and Thursday the 8<sup>th</sup>

A bus shuttle can bring Judges to and from Hotel

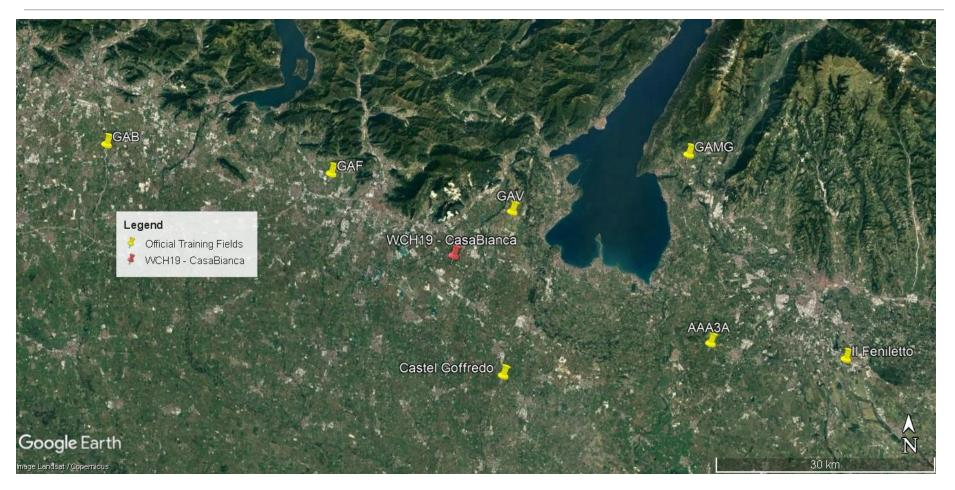
## Official Training Fields 1/2

Name	km	Reference Person	Contact	GPS
Gruppo Aeromodellistico Franciacorta (GAF) / grass	33	Mr. Massimiliano Tedoldi	+39 347 2462144 cicomax@alice.it	45°34'34.3"N N N N N N N N N N N N N N N N N N N
Associazione Amici Aeromodellisti 3A Verona (AAA3A) / grass	52	Bruno Cascio	+39 336 358002 cascio.bruno@gmail.com	45°21'23.6 N 10°47'41.4"E
Gruppo Aeromodellistico Villanovese (GAV) / grass	10	Diego Ziliani	+39 393 9781861 ziliani.diego@libero.it	45°31'10.3"N 10°26'58.6" E
City of Castel Goffredo / grass	50	Michele Zamboni	+39 339 5617434 commerciale@sorvolandocompositi.it	45°19'07.4"N 10°25'57.7"E
Gruppo Aero Modellistico Garda (GAMG)	50	Massimo Azzali	+39 347 4220240 azzali.massimo@gmail.com	45°35'18"N 10°45'33"E
Gruppo Aeromodellistico Bergamasco (GAB) / asphalt	50	Andrea Vaccari	+39 329 3798789 vaccariandrea@alice.it	45°36'06.95"N 9°44'18.33"E
II Feniletto Jets and Friends / grass	55	Michele Morosato	+39 339 6881584 morosato.michele@gmail.com	45°20'08.0"N 11°01'53.0"E

#### PLEASE use only the official training fields

Flying outside any official training field is not recommended (NO insurance)

## Official Training Fields 2/2



PLEASE use only the official training fields

Flying outside any official training field is not recommended (NO insurance)

# Thank You, Good Luck .... and... Enjoy Your stay

Mario Silvagni
Contest Director

P.S: Please DO NOT hesitate to keep in touch with me...